Spec[®] MAS SIN 33721

CALVIN Public Seating

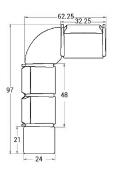
LAYOUTS

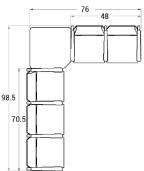


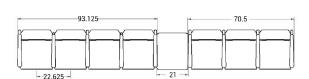
Description

- Spec's Calvin offers an oval steel frame with either wood or aluminum side rails.
- Your layout possibilities are unlimited with spacer, radius and corner tables for both standard and bariatric seating in virtually any combination.
- Bariatric seating is a 30" wide seat and is load tested to 750 lbs. Cannot be connected to other bariatric seats.
- 21" seat width is standard.
- Choice of wood, polyurethane or Corian arms, replaceable in the field.
- Two and three seat models offer a choice of no center arms or half arms between seats.
- Glides and separate seat and back are standard.
- Please send a drawing of the configuration you require with your order.
- · Ships assembled as one, two and three seater units.
- For fabrics you wish railroaded or repeats larger than 5" x 5", please contact the factory with repeat information and yardage requirement will be provided.

LAYOUTS AND DIMENSIONS









MAS SIN 33721

CALVIN Public Seating



PRODUCT CODE



Series

81 : Calvin

Center Arm

0 : No center arm

1 : Single Seat 1 : Half arms 2 : Two-Seat

3 : Three-Seat

G : Bariatric L : Loveseat ME : Hip Chair

M : Mid Back

H: Highback

OPTIONS

SIDE RAIL



Aluminium

ARMS



Wood



Polyurethane



Corian



FABRIC



Select fabrics from one of our textile partners

ARMS



Taupe





Corian finishes



Select from one of our 9 standard wood stains or stain-to-match for no extra charge

See Spectone Card or specfurniture.com/tools-and-resources/product-resources/finishes for a complete list of finish options and colors.





Select from one of our 76 standard Spectone colors







Spec[®] MAS SIN 33721

CALVIN Public Seating

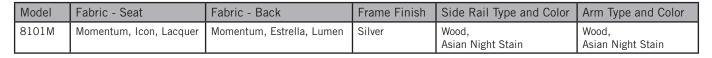
HOW TO ORDER



Specify Model

- ♠ Specify Fabric Seat Manufacturer, Pattern Name, Color
- Specify Fabric Back Manufacturer, Pattern Name, Color
- Specify Frame Finish
- Specify Side Rail Type and Color
- Specify Arm Type and Color

Optional: Wood Side Frame, CAL 133 fire barrier, Moisture Barrier, Connecting and Freestanding Tables, Vinyl Headrest Insert, Corian Arms





SPEC* MAS SIN 33721

CALVIN Public Seating

Single Seater with arms

Standard Features

- · Separate seat and back
- · Polyurethane arms or wood arms
- Arms are field replaceable
- · Wall-saving, 14 gauge oval tube frame
- · Frame in any Spectone color
- · VELCRO® removable back covers, replaceable seat
- Used in connected layouts for no extra charge
- Glides
- · Ships assembled
- Ships 1/carton 15 cu ft

Contact Spec Customer Service to railroad fabrics (specify repeat info and yardage requirement will be provided) and for repeats greater than 5"x 5"

Options

- Choose aluminum (A) or wood (W) side frame. Aluminum side frame available in any Spectone color
- For wood (W) side frame, specify and add \$143 list Available in any of 9 standard stains or stain-to-matchfor no extra charge
- Polyurethane arms available in Black, Sterling Grey or Taupe (RAL 7006)
- Wood arms in Beech are available in any of 9 standard stains or stain-to-match for no extra charge
- Corian arms available in Antarctica, Bisque, Cameo White, Glacier White, or Linen. Custom colors available, contact Spec for pricing
- Connected and freestanding tables
- · Antibacterial and antimicrobial fabrics available
- · Different fabric on seat and back for no extra charge
- · CAL 133 fire barrier

Single Seater with arms

COM 1.75 yds 0.75 yd COM per single seat 1.0 yd COM per single back

8101M	1214	1344	1381	1474	1599	1701	1833
MODEL	COM	GR 1	GR 2	GR 3	GR 4	GR 5	GR 6

Dimensions (inches)

 seat H
 18.0
 seat W
 21.0
 arm H
 25.0

 total H
 33.75
 total W
 25.0
 depth
 26.0

Meets BIFMA Seating Durability Test to 500 lbs per chair CAL 133 fire barrier, add \$147 List per chair For Corian arms add suffix C and \$332



8101M

CALVIN Public Seating

Two and Three Seaters with outside arms

SPEC*

Standard Features

- · Separate seat and back
- · Polyurethane arms or wood arms
- Arms are field replaceable
- · Wall-saving, 14 gauge oval tube frame
- · Frame in any Spectone color
- · VELCRO® removable back covers, replaceable seat
- Used in connected layouts for no extra charge
- Glides
- · Ships assembled as 2 or 3 seaters
- Ships 1/carton 26 cu ft (2 seater), 1/carton 39 cu ft (3 seater)

Contact Spec Customer Service to railroad fabrics (specify repeat info and yardage requirement will be provided) and for repeats greater than 5"x 5"

Options

- Choose aluminum (A) or wood (W) side frame. Aluminum side frame available in any Spectone color
- For wood (W) side frame, specify and add \$143 list Available in any of 9 standard stains or stain-to-matchfor no extra charge
- Polyurethane arms available in Black, Sterling Grey or Taupe (RAL 7006)
- Wood arms in Beech are available in any of 9 standard stains or stain-to-match for no extra charge
- Corian arms available in Antarctica, Bisque, Cameo White, Glacier White, or Linen. Custom colors available, contact Spec for pricing
- Connected and freestanding tables
- · Antibacterial and antimicrobial fabrics available
- · Different fabric on seat and back for no extra charge
- · CAL 133 fire barrier

Two Seater with outside arms

COM 3.5 yds 0.75 yd COM per single seat 1.0 yd COM per single back

MODEL	COM	GR 1	GR 2	GR 3	GR 4	GR 5	GR 6
8102M	1943	2201	2283	2466	2716	2917	3179

Dimensions (inches)

seat H 18.0 seat W 21.0 arm H 25.0 total H 33.75 total W 44.75 depth 26.0

Meets BIFMA Seating Durability Test to 750 lbs per two seater CAL 133 fire barrier, add \$294 List per two seater For Corian arms add suffix C and \$332



COM 5.25 yds 0.75 yd COM per single seat 1.0 yd COM per single back

			GR 5 4055	

 $Dimensions \ ({\sf inches})$

seat H 18.0 seat W 21.0 arm H 25.0 total H 33.75 total W 67.5 depth 26.0

Meets BIFMA Seating Durability Test to 1000 lbs per three seater CAL 133 fire barrier, add \$441 List per three seater For Corian arms add suffix C and \$332



8102M



8103M

SPEC* MAS SIN 33721

CALVIN Public Seating

Two and Three Seaters with half arms

Standard Features

- · Separate seat and back
- · Polyurethane arms or wood arms
- Arms are field replaceable
- · Wall-saving, 14 gauge oval tube frame
- · Frame in any Spectone color
- · VELCRO® removable back covers, replaceable seat
- Used in connected layouts for no extra charge
- Glides
- · Ships assembled as 2 or 3 seaters
- Ships 1/carton 26 cu ft (2 seater), 1/carton 39 cu ft (3 seater)

Contact Spec Customer Service to railroad fabrics (specify repeat info and yardage requirement will be provided) and for repeats greater than 5"x 5"

Options

- Choose aluminum (A) or wood (W) side frame. Aluminum side frame available in any Spectone color
- For wood (W) side frame, specify and add \$143 list Available in any of 9 standard stains or stain-to-matchfor no extra charge
- Polyurethane arms available in Black, Sterling Grey or Taupe (RAL 7006)
- Wood arms in Beech are available in any of 9 standard stains or stain-to-match for no extra charge
- Corian arms available in Antarctica, Bisque, Cameo White, Glacier White, or Linen. Custom colors available, contact Spec for pricing
- Connected and freestanding tables
- · Antibacterial and antimicrobial fabrics available
- · Different fabric on seat and back for no extra charge
- · CAL 133 fire barrier

Two Seater with half arms

COM 3.5 yds 0.75 yd COM per single seat 1.0 yd COM per single back

MODEL 8112M	COM 2178	GR 1 2437	GR 2 2520	GR 3 2700	GR 4 2952	GR 5 3153	GR 6 3419
Dimension	ons (inches))					
seat H	18.0	seat W	21.0	arm H	25.0		
total H	33 75	total W	18 O	donth	26.0		

Meets BIFMA Seating Durability Test to 750 lbs per two seater CAL 133 fire barrier, add \$294 List per two seater For Corian arms add suffix C and \$498



8112M

Three Seater with half arms

COM 5.25 yds 0.75 yd COM per single seat 1.0 yd COM per single back

18.0

total H 33.75

seat H

MODEL		GR 1	GR 2	GR 3	GR 4	GR 5	GR 6
8113M		3417	3537	3813	4185	4490	4887
Dimensi	ONS (inches	;)					

arm H

depth

25.0

26.0

Meets BIFMA Seating Durability Test to 1000 lbs per two seater CAL 133 fire barrier, add \$441 List per three seater For Corian arms add suffix C and \$664

21.0

seat W

total W 70.5



8113M

Spec[®] MAS SIN 33721

CALVIN Public Seating

Loveseat with arms

Standard Features

- · Separate seat and back
- · Polyurethane arms or wood arms
- · Arms are field replaceable
- · Wall-saving, 14 gauge oval tube frame
- · Frame in any Spectone color
- · VELCRO® removable back covers, replaceable seat
- · Used in connected layouts for no extra charge
- Glides
- Ships assembled
- Ships 1/carton 20 cu ft

Contact Spec Customer Service to railroad fabrics (specify repeat info and yardage requirement will be provided) and for repeats greater than 5"x 5"

Options

- Choose aluminum (A) or wood (W) side frame. Aluminum side frame available in any Spectone color
- For wood (W) side frame, specify and add \$143 list Available in any of 9 standard stains or stain-to-matchfor no extra charge
- Polyurethane arms available in Black, Sterling Grey or Taupe (RAL 7006)
- Wood arms in Beech are available in any of 9 standard stains or stain-to-match for no extra charge
- Corian arms available in Antarctica, Bisque, Cameo White, Glacier White, or Linen. Custom colors available, contact Spec for pricing
- Connected and freestanding tables
- · Antibacterial and antimicrobial fabrics available
- · Different fabric on seat and back for no extra charge
- · CAL 133 fire barrier

Loveseat with arms

COM 3.5 yds 1.75 yd COM per single seat 1.75 yd COM per single back

8101L	1931	2027	2171	2355	2604	2808	3071
MODEL	COM	GR 1	GR 2	GR 3	GR 4	GR 5	GR 6

Dimensions (inches)

seat H 18.0 seat W 42.0 arm H 25.0 total H 33.75 total W 46.0 depth 26.0

Meets BIFMA Seating Durability Test to 750 lbs per chair CAL 133 fire barrier, add \$227 List per chair For Corian arms add suffix C and \$332



8101L

CALVIN Public Seating

Bariatric Single Seater with arms

SPEC®

Standard Features

- · Separate seat and back
- · Polyurethane arms or wood arms
- Arms are field replaceable
- · Wall-saving, 14 gauge oval tube frame
- · Frame in any Spectone color
- VELCRO® removable back covers, replaceable seat
- Used in connected layouts for no extra charge
- Glides
- Ships assembled
- Ships 1/carton 20 cu ft

Contact Spec Customer Service to railroad fabrics (specify repeat info and yardage requirement will be provided) and for repeats greater than 5"x 5"

Options

- Choose aluminum (A) or wood (W) side frame. Aluminum side frame available in any Spectone color
- For wood (W) side frame, specify and add \$143 list Available in any of 9 standard stains or stain-to-matchfor no extra charge
- Polyurethane arms available in Black, Sterling Grey or Taupe (RAL 7006)
- Wood arms in Beech are available in any of 9 standard stains or stain-to-match for no extra charge
- Corian arms available in Antarctica, Bisque, Cameo White, Glacier White, or Linen. Custom colors available, contact Spec for pricing
- Connected and freestanding tables
- · Antibacterial and antimicrobial fabrics available
- · Different fabric on seat and back for no extra charge
- · CAL 133 fire barrier fire barrier

Bariatric Single Seater with arms

COM 3.0 yds 1.5 yd COM per single seat 1.5 yd COM per single back

	GR 1 1698			

Dimensions (inches)

seat H 18.0 seat W 30.0 arm H 25.0 total H 33.75 total W 34.0 depth 26.0

Meets BIFMA Seating Durability Test to 750 lbs per chair CAL 133 fire barrier, add \$185 List per chair For Corian arms add suffix C and \$332



8101G

SPEC®

CALVIN Public Seating

Highback Single Seater with arms

Standard Features

- · Separate seat and back
- · Polyurethane arms or wood arms
- · Arms are field replaceable
- · 14 gauge oval tube frame
- · Frame in any Spectone color
- · VELCRO® removable back covers, replaceable seat
- Used in connected layouts for no extra charge
- Glides
- · Ships assembled
- Ships 1/carton 20 cu ft

Contact Spec Customer Service to railroad fabrics (specify repeat info and yardage requirement will be provided) and for repeats greater than 5"x 5"

Options

- Choose aluminum (A) or wood (W) side frame. Aluminum side frame available in any Spectone color
- For wood (W) side frame, specify and add \$143 list Available in any of 9 standard stains or stain-to-match for no extra charge
- Polyurethane arms available in Black, Sterling Grey or Taupe (RAL 7006)
- Wood arms in Beech are available in any of 9 standard stains or stain-to-match for no extra charge
- Corian arms available in Antarctica, Bisque, Cameo White, Glacier White, or Linen. Custom colors available, contact Spec for pricing
- Vinyl insert on top of the back, add \$53 List/seat back
- Connected and freestanding tables
- · Antibacterial and antimicrobial fabrics available
- · Different fabric on seat and back for no extra charge
- · CAL 133 fire barrier

Highback Single Seater with arms

COM 2.5 yds 0.75 yd COM per single seat 1.75 yd COM per single back

MODEL 8101H	COM 1307	GR 1 1493	GR 2 1553	GR 3 1684	GR 4 1861	GR 5 2008	GR 6 2196
Dimension seat H total H	18.0 47.50	seat W total W	21.0 25.0	arm H depth	25.0 26.0		
Meets BIFMA Seating Durability Test to 500 lbs per chair							

Meets BIFMA Seating Durability Test to 500 lbs per chair CAL 133 fire barrier, add \$166 List per chair For Corian arms add suffix C and \$332



8101H

SPEC®

CALVIN Public Seating

Easy Access Hip Single Seater with arms

Standard Features

- · Separate seat and back
- · Polyurethane arms or wood arms
- Arms are field replaceable
- · Wall-saving, 14 gauge oval tube frame
- · Frame in any Spectone color
- · VELCRO® removable back covers, replaceable seat
- Used in connected layouts for no extra charge
- Glides
- · Ships assembled
- Ships 1/carton 20 cu ft

Contact Spec Customer Service to railroad fabrics (specify repeat info and yardage requirement will be provided) and for repeats greater than 5"x 5"

Options

- Choose aluminum (A) or wood (W) side frame. Aluminum side frame available in any Spectone color
- For wood (W) side frame, specify and add \$143 list Available in any of 9 standard stains or stain-to-match for no extra charge
- Polyurethane arms available in Black, Sterling Grey or Taupe (RAL 7006)
- Wood arms in Beech are available in any of 9 standard stains or stain-to-match for no extra charge
- Corian arms available in Antarctica, Bisque, Cameo White, Glacier White, or Linen. Custom colors available, contact Spec for pricing
- Connected and freestanding tables
- · Antibacterial and antimicrobial fabrics available
- · Different fabric on seat and back for no extra charge
- · CAL 133 fire barrier

Easy Access Hip Single Seater with arms

COM 1.75 yds 0.75 yd COM per single seat 1.0 yd COM per single back

8101ME	1344	1472	1512	1603	1729	1831	1965
MODEL	COM	GR 1	GR 2	GR 3	GR 4	GR 5	GR 6

Dimensions (inches)

seat H 24.0 seat W 21.0 arm H 31.5 total H 46.0 total W 25.0 depth 26.0

Meets BIFMA Seating Durability Test to 500 lbs per chair CAL 133 fire barrier, add \$147 List per chair For Corian arms add suffix C and \$332



8101ME

SPEC®

CALVIN Public Seating

Freestanding Lounge Tables - Corner and Spacer Connecting Tables

Standard Features

- · Tops in laminate or veneer
- Select laminate tops from 15 standard laminates or choose any standard Wilsonart, Nevamar, Formica, Arborite and Pionite matte finish laminates for no extra charge
- Freestanding lounge tables available with PVC Flat (PVF), 2mm (2MM), exposed Baltic Birch plywood (PF, PKNR) or hardwood (HB) edge
- Connecting table tops available with PVC Flat (PVF), 2mm (2MM), Self edge (SE) or hardwood (HB) edge
- 9 standard veneer and hardwood edge stains. Stain-tomatch available for no extra charge.
- · Oval steel table legs available in any Spectone color
- · Tops utilize NU Green earth friendly core
- Threaded replaceable glides
- 18" height

Radius Corner Tables are recommended for open areas

Options

- · Non-standard laminates, contact Spec for pricing
- Custom size spacer tables for restricted spaces
- · Other sizes may be available



Freestanding Lounge Tables

Model	Laminate PVF/SE/2MM	Laminate PF/PKNR/HB	Veneer HB	Cu.Ft.
81 - 24 x 24 SQ	788	1026	1218	7.2
81 - 24 x 48 RE	986	1248	1518	18
81 - 30 x 30 SQ	919	1093	1296	13.5
81 - 22 DIA	984	1428	1678	7.2



Corner and Spacer Connecting Tables

Model	Laminate PVF/SE/2MM	Laminate HB Edge	Veneer HB Edge	Cu.Ft.
81RC - 28 x 28 Radius Corner Table	1025	1374	1612	2
81SC - 28 x 28 Square Corner Table	1119	1360	1500	2
81TC - 45 degree Corner Table	1025	1374	1612	2
81ST - 21 x 21 Spacer Table	695	982	1125	2
81ET - 21 x 21 End Table	929	1215	1359	2

