COOPER COLLECTION - HUNTSVILLE Lounge Seating

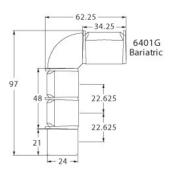
STIINYAI

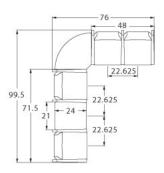


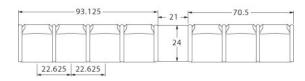
Description

- Spec's Huntsville offers the softer look and feel of wood, without sacrificing high durability.
- Your layout possibilities are unlimited with spacer, radius and corner tables – for both standard and bariatric seating in virtually any combination.
- Bariatric seating is a 30" wide seat and is load tested to 750 lbs. Cannot be connected to other bariatric seats.
- 21" seat width is standard.
- Standard in European Beech in any of 9 standard stains or stain-to-match for no extra charge.
- Choice of wood or polyurethane arms which are replaceable in the field.
- All models offer a choice of no center arms, half arms or full arms to the floor.
- Wall-saving frame is standard to protect both wall and fabric
- Glides and separate seat and back are standard.
- Please send a drawing of the configuration you require with your order.
- For fabrics you wish railroaded or repeats larger than 5" x 5", please contact the factory with repeat information and yardage requirement will be provided.

LAYOUTS AND DIMENSIONS













PRODUCT CODE

6 4 2 1 M

Collection 6 : Cooper

Series

4 : Huntsville

Center Arm

0 : Outside Arms

1 : Half Arms

2 : Full Arms

Number of Seats

1 : Single Seater

2 : Two Seater

3 : Three Seater

Chair Type

M : Midback H: Highback

L : Loveseat

G : Bariatric



ARM TYPE



Polyurethane or Wood *This image does not represent actual product arm.

PANEL ARMS







Full Panel Arms

FINISHES

FRAME



Select from one of our 9 standard wood stains or stainto-match for no extra charge

FABRIC



Select fabrics from one of our textile partners

ARMS








Select from one of our 9 standard wood stains or stain-to-match for no extra charge

See Spectone Card or specfurniture.com/tools-and-resources/productresources/finishes for a complete list of finish options and colors.

COOPER COLLECTION - HUNTSVILLE Lounge Seating

HOW TO ORDER



Specify Model

- ♠ Specify Fabric Seat¹
 Manufacturer, Pattern Name, Color
- Specify Fabric Back¹
 Manufacturer, Pattern Name, Color
- Specify Frame Finish
- Specify Arm Type and Color Polyurethane / Wood

Optional: Polyurethane Arm, CAL 133, Moisture Barrier, Half or Full Panel Arms, Connecting and Freestanding Tables, Ottoman, VELCRO® Removable Headrest, Vinyl Headrest Insert

¹ When multiple fabrics are specified on two and three seat chairs, please provide a drawing and legend for fabric placement.





SPEC®

COOPER COLLECTION - HUNTSVILLE Lounge Seating

Designed for today's healthcare facilities Single Seater with arms

Standard Features

- · Separate seat and back
- Wood arms
- Wood components in Beech, in any of 9 standard stains or stain-to-match for no extra charge
- · Wall-saving frame
- VELCRO® removable back covers
- · Replaceable seats
- Threaded replaceable glides
- · Use in connected layouts for no extra charge
- · Ships assembled
- Ships 1/carton 15 cu ft

Contact SpecTM Customer Service to railroad fabrics (specify repeat info and yardage requirement will be provided) and for repeats greater than $5" \times 5"$

Options

- Replaceable rounded polyurethane arms (P) available in Black, add \$162 List
- · Connected and freestanding tables
- · Antibacterial and antimicrobial fabrics available
- · Different fabric on seat and back for no extra charge
- CAL 133

Single Seater with arms

COM 1.75 yds 0.75 yd COM per single seat 1.0 yd COM per single back

MODEL 6401M		GR 1		GR 3			
MODEL	0014	OD 1	00.0	00.0	00.4	00.5	00.6



seat H 18.0 seat W 21.0 arm H 25.0 total H 33.75 total W 25.25 depth 27.5

Meets BIFMA Seating Durability Test to 500 lbs per chair CAL 133, add \$151 List per seat





COOPER COLLECTION - HUNTSVILLE Lounge Seating

Designed for today's healthcare facilities Two and Three Seaters with outside arms

Standard Features

- · Separate seat and back
- Wood arms
- Wood components in Beech, in any of 9 standard stains or stain-to-match for no extra charge
- · Wall-saving frame
- VELCRO® removable back covers
- · Replaceable seats
- Threaded replaceable glides
- Use in connected layouts for no extra charge
- · Ships assembled
- Ships 1/carton 26 cu ft (2 seater), 1/carton 39 cu ft (3 seater)

Contact Spec Customer Service to railroad fabrics (specify repeat info and yardage requirement will be provided) and for repeats greater than 5" x 5"

Options

- Replaceable rounded polyurethane arms (P) available in Black, add \$162 List
- Connected and freestanding tables
- · Antibacterial and antimicrobial fabrics available
- · Different fabric on seat and back for no extra charge
- CAL 133

Two Seater with outside arms

COM 3.5 yds 0.75 yd COM per single seat 1.0 yd COM per single back

6402M	2012	2241	2317	2470	2699	2875	3103
MODEL	COM	GR 1	GR 2	GR 3	GR 4	GR 5	GR 6

Dimensions (inches)

seat H 18.0 seat W 21.0 arm H 25.0 total H 33.75 total W 46.5 depth 27.5

Meets BIFMA Seating Durability Test to 750 lbs per two seater CAL 133, add \$302 List per two seater



Three Seater with outside arms

COM 5.25 yds 0.75 yd COM per single seat 1.0 yd COM per single back

Dimensions (inches)

seat H 18.0 seat W 21.0 arm H 25.0 total H 33.75 total W 67.5 depth 27.5

Meets BIFMA Seating Durability Test to 1000 lbs three seater CAL 133, add \$453 List per three seater



SPEC®

COOPER COLLECTION - HUNTSVILLE Lounge Seating

Designed for today's healthcare facilities Two and Three Seaters with half arms

Standard Features

- · Separate seat and back
- Wood arms
- Wood components in Beech, in any of 9 standard stains or stain-to-match for no extra charge
- · Wall-saving frame
- · VELCRO® removable back covers
- · Replaceable seats
- Threaded replaceable glides
- Use in connected layouts for no extra charge
- · Ships assembled
- Ships 1/carton 26 cu ft (2 seater), 1/carton 39 cu ft (3 seater)

Contact Spec Customer Service to railroad fabrics (specify repeat info and yardage requirement will be provided) and for repeats greater than 5" x 5"

Options

- Replaceable rounded polyurethane arms (P) available in Black, add \$243 List for 6412M, or \$324 List for 6413M
- · Connected and freestanding tables
- · Antibacterial and antimicrobial fabrics available
- · Different fabric on seat and back for no extra charge
- CAL 133

Two Seater with half arms

COM 3.5 yds 0.75 yd COM per single seat 1.0 yd COM per single back

6412M	2596	2825	2901	3052	3284	3458	3685
MODEL	COM	GR 1	GR 2	GR 3	GR 4	GR 5	GR 6

Dimensions (inches)

seat H 18.0 seat W 21.0 arm H 25.0 total H 33.75 total W 48.0 depth 27.5

Meets BIFMA Seating Durability Test to 750 lbs per two seater CAL 133, add \$302 List per two seater

Three Seater with half arms

COM 5.25 yds 0.75 yd COM per single seat 1.0 yd COM per single back

				4477			
MODEL	COM	GR 1	GR 2	GR 3	GR 4	GR 5	GR 6

Dimensions (inches)

seat H 18.0 seat W 21.0 arm H 25.0 total H 33.75 total W 70.5 depth 27.5

Meets BIFMA Seating Durability Test to 1000 lbs per three seater CAL 133, add \$453 List per three seater





6413M

COOPER COLLECTION - HUNTSVILLE Lounge Seating

Designed for today's healthcare facilities Two and Three Seaters with full arms

Standard Features

- · Separate seat and back
- Wood arms
- Wood components in Beech, in any of 9 standard stains or stain-to-match for no extra charge
- · Wall-saving frame
- · VELCRO® removable back covers
- · Replaceable seats
- Threaded replaceable glides
- · Use in connected layouts for no extra charge
- · Ships assembled
- Ships 1/carton 26 cu ft (2 seater), 1/carton 39 cu ft (3 seater)

Contact Spec Customer Service to railroad fabrics (specify repeat info and yardage requirement will be provided) and for repeats greater than 5" x 5"

Options

- Replaceable rounded polyurethane arms (P) available in Black, add \$243 List for 6422M, or \$324 List for 6423M
- Connected and freestanding tables
- · Antibacterial and antimicrobial fabrics available
- · Different fabric on seat and back for no extra charge
- CAL 133

Two Seater with full arms

COM 3.5 yds 0.75 yd COM per single seat 1.0 yd COM per single back

6422M	2596	2825	2901	3052	3284	3458	3685
MODEL	COM	GR 1	GR 2	GR 3	GR 4	GR 5	GR 6

Dimensions (inches)

seat H 18.0 seat W 21.0 arm H 25.0 total H 33.75 total W 48.0 depth 27.5

Meets BIFMA Seating Durability Test to 750 lbs per two seater CAL 133, add \$302 List per two seater



6422M

Three Seater with full arms

COM 5.25 yds 0.75 yd COM per single seat 1.0 yd COM per single back

MODEL	COM	GR 1	GR 2	GR 3	GR 4	GR 5	GR 6
6423M	3790	4130	4245	4477	4818	5080	5425

Dimensions (inches)

seat H 18.0 seat W 21.0 arm H 25.0 total H 33.75 total W 70.5 depth 27.5

Meets BIFMA Seating Durability Test to 1000 lbs per three seater CAL 133, add \$453 List per three seater



6423M

COOPER COLLECTION - HUNTSVILLE Lounge Seating

Designed for today's healthcare facilities Loveseat with arms

Standard Features

- · Separate seat and back
- Wood arms
- Wood components in Beech, in any of 9 standard stains or stain-to-match for no extra charge
- · Wall-saving frame
- VELCRO® removable back covers
- · Replaceable seats
- · Threaded replaceable glides
- Use in connected layouts for no extra charge
- · Ships assembled
- · Ships 1/carton 20 cu ft

Contact Spec Customer Service to railroad fabrics (specify repeat info and yardage requirement will be provided) and for repeats greater than 5" x 5"

Options

- Replaceable rounded polyurethane arms (P) available in Black, add \$162 List
- · Connected and freestanding tables
- · Antibacterial and antimicrobial fabrics available
- · Different fabric on seat and back for no extra charge
- CAL 133

Loveseat with arms

COM 3.5 yds 1.75 yd COM per single seat 1.75 yd COM per single back

MODEL	COM	GR 1	GR 2	GR 3	GR 4	GR 5	GR 6
6401L	2177	2446	2535	2715	2976	3183	3454

Dimensions (inches)

seat H 18.0 seat W 42.0 arm H 25.0 total H 33.75 total W 44.75 depth 27.5

Meets BIFMA Seating Durability Test to 750 lbs per chair CAL 133, add \$233 List per chair



6401L



Designed for today's healthcare facilities Bariatric Single Seater with arms

Standard Features

- · Separate seat and back
- Wood arms
- Wood components in Beech, in any of 9 standard stains or stain-to-match for no extra charge
- · Wall-saving frame
- VELCRO® removable back covers
- · Replaceable seats
- Threaded replaceable glides
- · Use in connected layouts for no extra charge
- Bariatric seating cannot connect to bariatric seating
- · Ships assembled
- · Ships 1/carton 20 cu ft

Contact Spec Customer Service to railroad fabrics (specify repeat info and yardage requirement will be provided) and for repeats greater than 5" x 5"

Options

- Replaceable rounded polyurethane arms (P) available in Black, add \$162 List
- · Connected and freestanding tables
- · Antibacterial and antimicrobial fabrics available
- · Different fabric on seat and back for no extra charge
- CAL 133

Bariatric Single Seater with arms

COM 3.0 yds 1.5 yd COM per single seat 1.5 yd COM per single back

Dimensions (inches)

seat H 18.0 seat W 30.0 arm H 25.0 total H 33.75 total W 34.25 depth 27.5

Meets BIFMA Seating Durability Test to 750 lbs per chair CAL 133, add \$190 List per chair



6401G



Designed for today's healthcare facilities Highback Single Seater with arms — Ottoman

Standard Features

- · Separate seat and back
- Wood arms
- Wood components in Beech, in any of 9 standard stains or stain-to-match for no extra charge
- Use in connected layouts for no extra charge
- VELCRO® removable back covers
- · Replaceable seats
- · Arms replaceable in the field
- · Ships assembled
- Ships 1/carton 19 cu ft
- · Ottoman ships 1/carton 5 cu ft

Contact Spec Customer Service to railroad fabrics (specify repeat info and yardage requirement will be provided) and for repeats greater than 5" x 5"

Options

- Replaceable rounded polyurethane arms (P) available in Black, add \$162 List
- Vinyl insert on top of the back, add \$53 List/seat back
- · Connected and freestanding tables
- · Antibacterial and antimicrobial fabrics available
- · Different fabric on seat and back for no extra charge
- CAL 133

Highback Single Seater with arms

COM 2.5 yds 0.75 yd COM per single seat 1.75 yds COM per single back

Dimensions (inches)

seat H 18.0 seat W 21.0 arm H 25.0 total H 47.5 total W 25.5 depth 27.5

Meets BIFMA Seating Durability Test to 500 lbs per chair CAL 133, add \$171 List per chair

Ottoman

0.5 yd COM per ottoman

6430F	681	725	739	769	816	849	913
MODEL	COM	GR 1	GR 2	GR 3	GR 4	GR 5	GR 6

Ottoman Dimensions (inches)

I 11.5 W 19.25 depth 12.25

CAL 133, add \$70 List



6401H





Designed for today's healthcare facilities Half and Full Panel Arms

To order half panel arms, add Z to model number, e.g. $6401\boldsymbol{Z}$

To order full panel arms, add ZC to model number, e.g. $6401 \mbox{ZC}$

Pricing is for one half panel arm, e.g. for a single seater chair with half panel arms, add two half panel arms to cost of chair

Contact Spec Customer Service to railroad fabrics (specify repeat info and yardage requirement will be provided) and for repeats greater than 5"x 5"

Options

- · Antibacterial and antimicrobial fabrics available
- CAL 133

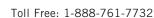
Half & Full Panel Arms

COM 0.5 yds per half panel arm

MODEL	COM	GR 1	GR 2	GR 3	GR 4	GR 5	GR 6
Z	98	130	136	157	189	210	245
COM 0.7	5 yds per	full panel	arm				
MODEL	COM	GR 1	GR 2	GR 3	GR 4	GR 5	GR 6
ZC	187	243	262	300	359	403	441

CAL 133, add \$55 List per half panel arm/ \$108 List per full panel arm







Designed for today's healthcare facilities
Freestanding Lounge Tables – Corner and Spacer Connecting Tables

Standard Features

- · Tops in laminate or veneer
- Select laminate tops from 15 standard laminates or choose any standard Wilsonart, Nevamar, Formica, Arborite and Pionite matte finish laminates at no upcharge.
- Freestanding lounge tables available with PVC Flat (PVF), 2mm (2MM), exposed Baltic Birch plywood (PF, PKNR) or hardwood (HB) edge
- Connecting table tops available with PVC Flat (PVF) edge, Self edge (SE) or hardwood (HB) edge
- 9 standard veneer and hardwood edge stains. Stain-to-match available for no extra charge.
- Beech legs and Beech table skirts stained the same
- Threaded replaceable glides
- · Tops utilize NU Green earth friendly core
- 18" height

Radius Corner Tables are recommended for open areas

Options

- · Non-standard laminates, contact Spec for pricing
- Custom size spacer tables for restricted spaces
- · Other sizes may be available



Freestanding Lounge Tables

Model	Laminate PVF/SE/2MM	Laminate PF/PKNR/HB	Veneer HB	Cu.Ft.
64 - 24 x 24 SQ	1142	1389	1584	7.2
64 - 24 x 48 RE	1346	1619	1893	18
64 - 30 x 30 SQ	1278	1456	1666	13.5
64 - 22 DIA	1338	1793	2051	7.2



Corner and Spacer Connecting Tables

Model	Laminate PVF/SE	Laminate HB Edge	Veneer HB Edge	Cu.Ft.
64RC - 28 x 28 Radius Corner Table	1054	1414	1658	2
64SC - 28 x 28 Square Corner Table	1151	1399	1543	2
64TC - 45 degree Corner Table	1054	1414	1658	2
64ST - 21 x 24 Spacer Table	715	1010	1157	2
64ET - 21 x 24 End Table	956	1250	1398	2

