

# TAILOR Lounge Collection - BENCH





91 02 B Series 91 : Tailor Number of Seats 01 : Single Seat 02 : Two Seat 03 : Three Seat





Select from one of our 76 standard Spectone colors



Select fabrics from one of our textile partners




In seat

See Spectone Card or specfurniture.com/materials/finishes for a complete list of finish options and colors.

#### HOW TO ORDER

PRODUCT CODE



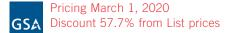
## **Specify Model**

- Specify Fabric Seat<sup>1</sup> Manufacturer, Pattern Name, Color
- B Specify Frame Finish

Optional: CAL 133, Moisture Barrier, Connecting and Freestanding Tables, Power

<sup>1</sup> When multiple fabrics are specified on two and three seat chairs, please provide a drawing and legend for fabric placement.

| Model | Fabric - Seat 1           | Fabric - Seat 2           | Fabric - Seat 3           | Frame Finish |
|-------|---------------------------|---------------------------|---------------------------|--------------|
| 9103B | Momentum, Beeline, Canvas | Momentum, Beeline, Canvas | Momentum, Beeline, Canvas | Silver       |



## TAILOR Lounge Collection - BENCH



### Standard Features

- One piece seat upholstery for easier maintenance
- Non wall-saving frame
- Glides
- · Ships assembled
- Ships 1 single seat bench per carton, 11 cu ft
- Ships 1 two seat bench per carton, 20 cu ft

Contact Spec Customer Service to railroad fabrics (specify repeat info and yardage requirement will be provided) and for repeats greater than 5" x 5".



Non Wall-saving Frame

### **Options**

- · Upholstered seats can match or contrast
- · Antibacterial and antimicrobial fabrics available
- CAL 133
- One connecting plate per unit to connect to other Tailor products, add \$43 List per plate
- Cove Mini power module centered in the seat front is available in Black, Silver Pearl and Gloss White. Add \$426 List per seat per module



.....

## Single Seat Bench

COM 1.25 yds

| MODEL<br>9101B |              | COM<br>693 | GR 1<br><b>761</b> | GR 2<br><b>784</b> | GR 3<br><b>832</b> | GR 4<br><b>902</b> | GR 5<br><b>957</b> | GR 6<br><b>1028</b> |
|----------------|--------------|------------|--------------------|--------------------|--------------------|--------------------|--------------------|---------------------|
|                | ONS (inches) |            |                    |                    |                    |                    |                    |                     |
| seat H         | 18.0         | seat W     | 23.0               |                    |                    |                    |                    |                     |
| total H        | 18.0         | total W    | 23.0               | depth              | 20.0               |                    |                    |                     |



Exceeds BIFMA Seating Durability Test to 500 lbs CAL 133, add \$105 List per unit

### **Two Seat Bench**

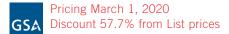
COM 2.5 yds 1.25 yds COM per single seat

| MODEL               |      | COM     | GR 1 | GR 2  | GR 3 | GR 4 | GR 5 | GR 6 |  |
|---------------------|------|---------|------|-------|------|------|------|------|--|
| 9102B               |      | 976     | 1114 | 1158  | 1254 | 1395 | 1503 | 1646 |  |
|                     |      |         |      |       |      |      |      |      |  |
| Dimensions (inches) |      |         |      |       |      |      |      |      |  |
| seat H              | 18.0 | seat W  | 23.0 |       |      |      |      |      |  |
| total H             | 18.0 | total W | 46.0 | depth | 20.0 |      |      |      |  |

Exceeds BIFMA Seating Durability Test to 570 lbs CAL 133, add \$209 List per unit



9102B 57 lbs



## TAILOR Lounge Collection - BENCH



### Standard Features

- One piece seat upholstery for easier maintenance
- Non wall-saving frame
- Glides
- · Ships assembled
- Ships 1 three seat bench per carton, 29 cu ft

*Contact Spec Customer Service to railroad fabrics* (specify repeat info and yardage requirement will be provided) and for repeats greater than 5" x 5".



Non Wall-saving Frame

## Three Seat Bench

COM 3.75 yds 1.25 yds COM per single seat

| MODEL<br>9103B      |      | COM<br><b>1272</b> | GR 1<br><b>1478</b> | GR 2<br><b>1544</b> | GR 3<br><b>1689</b> | GR 4<br><b>1899</b> | GR 5<br><b>2062</b> | GR 6<br><b>2277</b> |
|---------------------|------|--------------------|---------------------|---------------------|---------------------|---------------------|---------------------|---------------------|
| Dimensions (inches) |      |                    |                     |                     |                     |                     |                     |                     |
| seat H              | 18.0 | seat W             | 23.0                |                     |                     |                     |                     |                     |
| total H             | 18.0 | total W            | 69.0                | depth               | 20.0                |                     |                     |                     |
|                     |      |                    |                     |                     |                     |                     |                     |                     |

Exceeds BIFMA Seating Durability Test to 750 lbs CAL 133, add \$314 List per unit

## Options

- · Upholstered seats can match or contrast
- Antibacterial and antimicrobial fabrics available
- CAL 133
- One connecting plate per unit to connect to other Tailor products, add \$43 List per plate
- Cove Mini power module centered in the seat front is available in Black, Silver Pearl and Gloss White. Add \$426 List per seat per module



9103B 100 lbs